
# **Energy supply in the vehicle**

# Sortimo electrical expertise







# We are pioneers

# Electromobility

Sortimo International GmbH is known worldwide as the market leader for van racking systems and intelligent mobility. The company focuses on making its customers' everyday working life more efficient rather than just on vehicle racking and load securing. This also includes the energy supply in the vehicle, something that is indispensable in many sectors. The company has outstanding expertise in this field to be able to offer one-stop-shop services as a reliable partner.

However, the Sortimo brand is also synonymous with future-centric ideas, pioneering spirit, passion and sustainability: that is why the company has taken a bold step into the future and is actively promoting the expansion and further development of electric mobility. However, the idea was about more than just building an electric charging park. It was also about becoming a campus for digitalisation, energy efficiency and innovations and building a sustainable energy management system. In the long term this will lead to carbon-neutral production at Sortimo as well as operating the innovation park.


Find more information on the Sortimo Innovation Park at:

> sortimo-innovationspark.com


# **Expertise in the expansion of electric vehicles**

Legislation prescribes training in high-voltage systems for anyone undertaking conversion and installation work on vehicles with high-voltage systems. Sortimo assembly personnel is trained in accordance with the statutory regulations and also for the required qualification levels and has the necessary special equipment to work safely and accident-free on high-voltage vehicles.

As it is attached to our assembly floor, the Sortimo system is assembled without the need to drill through the floor of the vehicle body. This prevents damage to the high-voltage components.



Mobile high-voltage workplace





# Standard range of services

- Internal and external lighting
- Power supply (external supply, inverters)
- Distribution and fuses (socket combinations, power distributor)
- > Beacons and warning lights

# Special conversions and customised

# solutions

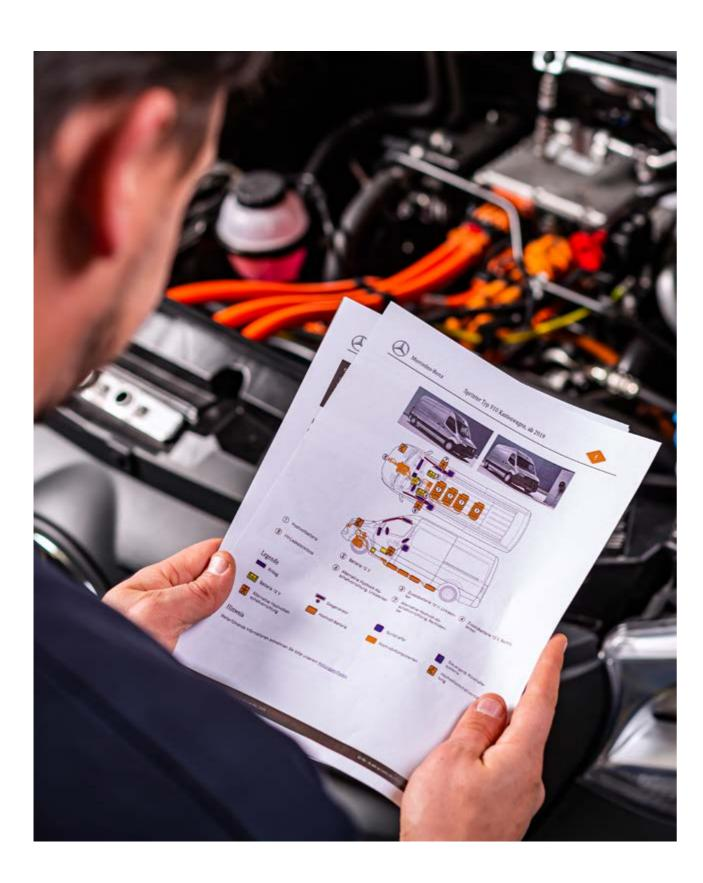
Mobile offices, power supply, safety concepts, radio and signal systems

- Official vehicles (police, fire service, survey office, etc.)
- Vehicle fleets
- Service vehicles, e.g. to repair fleets of electric vehicles



# Sortimo expertise

- Decades of experience in vehicle electronics
- > Qualified and regularly trained technical personnel
- A product range carefully selected to meet the most exacting expectations
- Compliance with all legally required tests and regulations



# **Standards and regulations**

The following standards and regulations must be adhered to in the selection, installation and operation of electrical systems and equipment. The standards, regulations and information listed demonstrate a certain status, which needs to be compared to the currently applicable version before use.

# VDE 0100 – complete version DIN VDE 0100 – 600 Verification of electrical installations DIN VDE 0100 – 717 / HD 60364-7-717:2010 / IEC 60364-7-717:2009 Requirements for special installations or locations DIN VDE 0100 – 410 Protection measures, protection against electric shock

# Health and Safety at Work Ordinance – BetrSichV

Technical rules governing health and safety at work (TRBS) BGI/GUV-I 600, BGI/GUV-I 608; trade-specific risk assessments, e.g. explosion protection

### DGUV (German Statutory Accident Insurance Association) Information 203-032

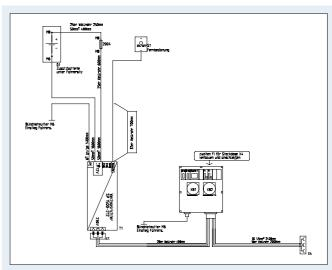
Regulates the selection and operation of power generators on construction sites, e.g. inverters or emergency power units

Regular training of employees (fitters, workshop managers, sales representatives etc.)

# **Testing and documentation**

All electrical fittings and conversions are tested and documented at Sortimo by trained electrical personnel in accordance with DIN VDE 0100-600 and DGUV (German Statutory Accident Insurance Association) Regulation 3. The following documents and evidence are produced. Instruction on the electrical components installed during handover of the vehicle.

- Circuit diagram for the components installed
- Operating instructions for the low-voltage system installed
- Original operating instructions for all equipment installed
- > Test labels on the equipment
- Other indications on components that stipulate specific use according to their purpose.



Example of a circuit diagram

# **Energy supply in the vehicle** – Sortimo electrical expertise

# Types of power supply

The respective application is critical first and foremost when it comes to the selection and configuration of the appropriate power supply. The output and number of different units, above all, plays a key role, as do the conditions under which they are to be operated. This has an impact on the selection of the right fuse and the standards and regulations to be taken into account.

1

# **External power supply**

The external power supply is provided by a 230 V power supply from outside in the vehicle via a CEE weatherproof plug. On-site power supply can be provided via a construction site power distributor, a socket operated by the company or a power generator.

- > Independent of the vehicle's power supply
- > Power consumption equates to the maximum load of the power source
- > Use of multiple units
- > No restriction to the operating time of the machines and tools used
- > Tied to a specific place

2

### Inverter in the vehicle

In this case, the power supply is provided by the vehicle's own 12 V power supply, which is converted by an inverter into 230 V AC voltage. Either the vehicle's starter battery or an additional battery provides the energy required, depending on the number of consumers connected and their length of use. However, this needs to have a corresponding minimum capacity depending on the output of the consumers (refer to "Selection of the correct inverter according to consumers", on Page 14).

- > Stand-alone solution via a supply feed from the vehicle's battery or a second battery
- > Ideal for short periods of use and minimal power, e.g. chargers for battery-powered tools
- > Limited number of consumers
- > Limited operating period

3

# Generator on the vehicle's auxiliary drive


(Special solution - non-standard!)

- > Stand-alone solution
- > Vehicle engine must be running when operating the power consumers
- > Auxiliary drive needs to be ordered at the same time as the vehicle is ordered



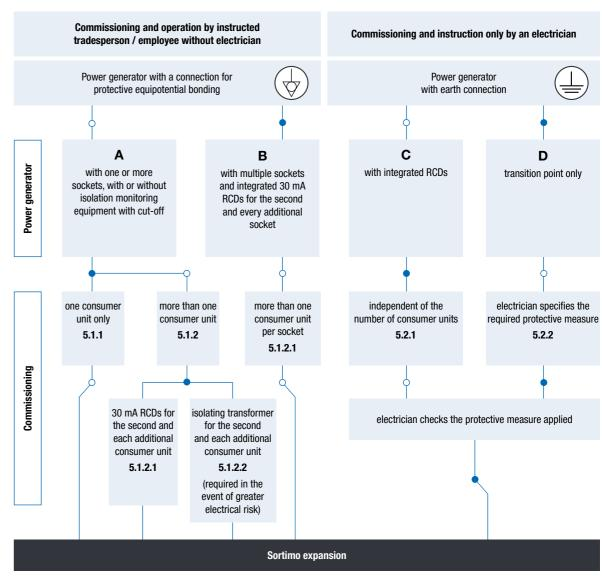






# **External supply from power generator**

DGUV (German Statutory Accident Insurance Association) Information 203-032 needs to be noted prior to commissioning and using power generators on construction and assembly sites. The following overview outlines the requirements that need to be considered when it comes to selecting the correct protective measure. The specific requirements for particular trades are not covered by this. They need to be requested from the user's electrician who is responsible.\*



<sup>\*</sup>The standards, regulations and information listed demonstrate a certain status. Therefore, the currently applicable versions needs to be taken into consideration before use.

# **Energy supply in the vehicle** – Sortimo electrical expertise

# Inverter in the vehicle

# Selection of the correct inverter depending on the consumer

The inverter generates 230 V AC voltage from the 12 V vehicle power supply, thus also permitting the operation of electrical equipment in the vehicle on the road. All Sortimo inverters are input side protected against reverse connection, overvoltage and undervoltage, and on the output side are protected from short-circuiting, overload and overtemperature. Installation and use inside or outside the vehicle is only allowed after testing and compliance with the required intended purpose.

Consumer / inverter	<b>400 W</b> Art. no. 6000013813	<b>700 W</b> Art. no. 6000000755	<b>1000 W</b> Art. no. 801014816	<b>1500 W</b> Art. no. 6000001007	<b>2000 W</b> Art. no. 6000002831	Additional battery* (min. Ah)
Smartphone / tablet charger	•	×	×	×	×	×
Battery-powered tool charger	•	•	•	•	•	from 700 W 80 Ah
Electrical tools up to 600 watts	×	•	•	•	•	80 Ah
Refrigerators up to 90 watts	×	•	•	•	•	80 Ah
Electrical tools up to 800 watts	×	•	•	•	•	80 Ah
Electrical tools up to 1200 watts	×	×	×	•	•	100 Ah
Refrigerators and freezers up to 140 watts	×	×	•	•	•	80 Ah
Electrical tools up to 1400 watts	×	×	×	•	•	100 Ah
Electrical tools up to 2000 watts	×	×	×	×	•	100 Ah
Electrical pumps up to 1200 watts	×	×	×	•	•	100 Ah
Compressors up to 900 watts	×	×	×	×	•	100 Ah
Air conditioning units up to 900 watts	×	×	×	•	•	100 Ah

<sup>\*</sup> An additional battery is needed for inverters with 700 watts of power or more. The battery capacity required is dependent on the consumer (see table).

Product description	Article no.
Inverter 400  Suitable for smaller electric equipment, such as laptops, TVs, smartphones, tablets and chargers for cordless tools. Input voltage: 10 – 15.5 V DC, Output voltage: 230 V AC 50 Hz, Output power: 400 W, Peak power: 800 W (briefly 1 second).	6000013813
<b>Inverter 700</b> Suitable for laptops, smartphones, tablets and tools up to 600 Watt. Input voltage: 10 – 15.5 V DC, Output voltage: 230 V AC 50 Hz, Output power: 700 W, Peak power: 1230 W (briefly).	600000755
Inverter 1000  Suitable for cooling and freezing equipment up to 140 Watt and tools up to 800 Watt. Input voltage: 10 – 15.5 V DC, Output voltage: 230 V AC 50 Hz, Output power: 1000 W, Peak power: 2000 W (briefly).	801014816
Inverter 1500  Suitable for pumps up to 1200 Watt, air conditioners up to 900 Watt and tools up to 1400 Watt. Input voltage: 10 – 15.5 V DC, Output voltage: 230 V AC 50 Hz, Output power: 1500 W, Peak power: 3000 W (briefly).	6000001007
Inverter 2000 Suitable for compressors up to 900 Watt and electric tools up to 2000 Watt. Input voltage: 10 – 15.5 V DC, Output voltage: 230 V AC 50 Hz, Output power: 2000 W, Peak power: 3500 W (briefly).	6000002831

Product description	Article no.
Cable attachment kit  Pre-assembled cable kits for connection of an inverter to the vehicle batter the inverter, earth cable: 1 m, Connecting cable: 2.5 m. Inverter cable shoe	
Cable attachment kit WR700 25 mm <sup>2</sup> Suitable for inverter 700.	600000999
 Cable attachment kit WR1000 35 mm <sup>2</sup> Suitable for inverter 1000.	6000001000
Cable attachment kit WR1500 50 mm <sup>2</sup> Suitable for inverter 1500.	6000001001
Cable attachment kit WR2000 70 mm <sup>2</sup> Suitable for inverter 2000.	6000002832

Product description	Article no.	
Remote control for inverter 700-2000  Practical remote control with on/off control and indicator light for the "ON" function. Suitable for AC inverters 700, 1000, 1500 and 2000.	6000003495	

suitable

imes not suitable / not needed (in view of additional battery)

# **Energy supply in the vehicle** – Sortimo electrical expertise

# Selection of the correct power supply

The following table shows 230 V power supply options in the vehicle based on typical applications and will help you to find the right Sortimo solution. The power limits and maximum number of units than can be operated per application are also shown alongside the product selection, as are the standards and regulations that need to be observed for installation and operation.

Application		Pov	ver source		Additional	Manking widhin dha		Max. number		
Application Example	Power generator/ power unit*	Construction site power distributor*	Own/known socket*	Power through the vehicle with inverter	Additional battery	Working within the vehicle	Working outside the vehicle	of consumers/ units	Matching SORTIMO product	Applicable standards
Charging battery when driving				400 W	not essential	Operation of battery chargers	NO	1 x	Inverter 400 <b>Art. no. 6000013813 +</b> Cable attachment kit WR700 <b>Art. no. 6000000999</b>	DIN VDE 0100 717 + DGUV 203-032
Battery charging when stopped				400 W	required	YES	YES, only with one unit plugged into the socket	1 x	Inverter 400 <b>Art. no. 6000013813 +</b> Cable attachment kit WR700 <b>Art. no. 6000000999</b>	DIN VDE 0100 – 717 + DGUV 203-032
Working inside and outside the vehicle with one unit				400 W – 2000 W	required	Units with maximum inverter power	YES, only with one unit plugged into the socket + with units with maximum inverter power	1 x	Inverter and cable attachment kit depending on the power of the consumers (refer to "Selection of the correct inverter depending on the consumers" on Page 14)	DIN VDE 0100 –717 + DGUV 203-032
Working inside and outside the vehicle with multiple units				400 W – 2000 W	required	YES	YES, with multiple units plugged into the sockets of the power distributor with insulation monitor	2 or 4 x	Inverter and cable attachment kit depending on the power of the consumers (refer to "Selection of the correct inverter depending on the consumers" on Page 14) + power distributor with insulation monitor: 2 sockets Art. no. 6000011119, 4 sockets Art. no. 6000011118	DIN VDE 0100 – 717 + DGUV 203-032
Working inside and outside the vehicle with multiple units and a risk assessment having been carried out				400 W – 2000 W	required	YES	Only if permitted by the trade and a risk assessment has been carried out	4 x	Inverter + cable attachment kit depending on the power of the consumers (refer to "Selection of the correct inverter depending on the consumers" on Page 14) + 4-way socket combination with RCD switch Art. no. 6000001811	DIN VDE 0100 – 717 + DGUV 203-032
Own vehicle operation – power supply used thus tested and approved			•		_	up to max. 3600 W	up to max. 3600 W	4 x	CEE external weatherproof socket <b>Art. no. 807136 +</b> 4-way socket combination with RCD switch <b>Art. no. 6000001811</b>	DIN VDE 0100 –717
Vehicle use on construction sites by a trained tradesperson		•			_	YES	YES	2 or 4 x	CEE external weatherproof socket <b>Art. no. 807136 +</b> power distributor with insulation monitor: 2 sockets <b>Art. no. 6000011119</b> , 4 sockets <b>Art. no. 6000011118</b>	DIN VDE 0100 – 717
Vehicle use on construction sites by a trained tradesperson	•				_	YES	YES	2 or 4 x	CEE external weatherproof socket <b>Art. no. 807136 +</b> power distributor with insulation monitor: 2 sockets <b>Art. no. 6000011119</b> , 4 sockets <b>Art. no. 6000011118</b>	DIN VDE 0100 – 717 + DGUV 203-032
Vehicle use on construction sites, power supply via tested construction site power generator	•				_	yes	YES, only with one unit plugged into the socket and if a risk assessment has been carried out	4 x	CEE external weatherproof socket <b>Art. no. 807136 +</b> 4-way multisocket with RCD switch <b>Art. no. 6000001811</b>	DIN VDE 0100 – 717 + DGUV 203-032

# **Energy supply in the vehicle** – Sortimo electrical expertise

# **Protective measures**

Parts energised with mains voltage always present a risk of death. Of course, this also applies to 230 V electrical installations in the vehicle. It is therefore the duty of the installer, commissioner and operator to ensure that users are not exposed to danger in the event of damage.

There is a range of different safety equipment that protects people by shutting off in the event of a fault and thus needs to be selected for the respective application. Sortimo offers pre-installed systems for this that include the relevant protective equipment, such as power distributors with integrated insulation monitor and combined RCD / line circuit breakers that offer a high level of safety with professional work.



### **Safety equipment with shut-off protection:**

- > RCD /residual current circuit breaker
- → Protection from dangerously high fault currents towards the earth. It is connected upstream of the line circuit breaker.
- > Line circuit breaker
- ightharpoonup Protection of cables from damage from overheating in the event of overload or short-circuits
- > Insulation monitor
- → Monitors the insulation state of unearthed low-voltage networks (IT network), signals that a minimum insulation resistance has been undershot and disconnects in the event of a fault.

### Requirements in accordance with DIN VDE 0100-717 (DGUV V3):

- > Safe disconnection is critical
- ▶ DIN VDE 0100 410 requirements must be fulfilled
- > Rated fault current not greater than 0.03 A (30 mA)
- > Rated voltage 230 V
- **>** Equipment is suitable for use in the vehicle (-25 to +40 °C)

Even the selection of the suitable power distributor involves consideration of many different aspects, and large differences must be taken into account. We therefore recommend being clear about the application in advance to make the correct selection. Sortimo offers a wide range of different options to meet all requirements.

# 4-way socket combination with RCD switch WxDxH: 300 x 140 x 140 mm Weight: 2.46 kg Voltage range: 230 V AC 50 Hz, Fuse rating: 16 A, Connection power: 3.6 kVA, Protection rating: IP 44, Switch: RCD/line circuit breaker (25 A / 16 A). Ready for connection and single piece tested to DIN EN 60439-1.



# 4-way multisocket with RCD switch

**WxDxH:** 483 x 71 x 83 mm

**Weight:** 1.11 kg

Voltage range: 230 V AC, Max. fuse rating: 16 A, Max. load: 3600 W, Receptacles:  $90^{\circ}$  rotated socket receptacles, Cable: 1.4 m connection line

(H05VV-3FG1.5 mm<sup>2</sup>)

Switch: RCD/line circuit breaker (B16 A/30 mA), Protection rating: IP 20. Socket rail with increased protection against contact and RCD/line circuit breaker.

# The power distributor for the professional

The power distributors with insulation monitor for working inside and outside the vehicle comply with the DGUV (German Statutory Accident Insurance Association) regulations and offer the highest level of safety in professional use. Having just a single drilled hole and one input line, we create a full-fledged workplace in your vehicle, offering the utmost flexibility and maximum safety, thus saving time and money.

Product description	Article no.
Power distributor 2-fold insulation monitor 16 A  WxDxH: 300 x 145 x 140 mm  Weight: 2.6 kg  Voltage range: 230 V AC 50 Hz. Max. fuse rating: 16 A, Connection power: 3.6 kVA,  Protection rating: IP 44, Switch: RCD/Line circuit breaker (25 A / 16 A), Connecting cable: 5 m  (flexible), Earth line: 2 m (flexible), 1x Schuko socket red, 1x Schuko socket blue, 1x line circuit breaker, 1x isometer, 1x installation contactor, 1x RCD.  Wired ready for connection and single piece tested to EN 61439-3.	6000011119
Power distributor 4x insulation monitor 16 A  WxDxH: 330 x 310 x 120 mm  Weight: 3.4 kg  Voltage report 330 VAC 50 Hz May free retires 16 A Connection power 3.6 MVA	6000011118



Voltage range: 230 V AC 50 Hz. Max. fuse rating: 16 A, Connection power: 3.6 kVA Protection rating: IP 44, Switch: RCD/Line circuit breaker (25 A / 16 A), Connecting cable: 5 m (flexible) Earth line: 2 m (flexible), 1x Schuko socket red, 3x Schuko sockets blue, 1x line circuit breaker, 1x isometer, 1x installation contactor, 3x RCDs.


Wired ready for connection and single piece tested to EN 61439-3.

801009972

# **Energy supply in the vehicle** – Sortimo electrical expertise

# **Mounted lights**

The useful mounted lights from Sortimo give bright light in the darkness and light up the mobile workplace to ensure that it is illuminated in an optimum way at all times – day or night. Different versions allow perfect adjustment to individual circumstances.



Product description	Article no.
<b>LED strip 1000 WxLxH:</b> 10 x 1000 x 2.5 mm	801018095
<b>LED strip 2000 WxLxH:</b> 10 x 2000 x 2.5 mm	801018096
Voltage range: 12 V DC, Nominal strength: 14.4 W, Protection rating: IP 62, Cable length: 200 m Installation height: 2.5 mm, On/Off switch: additional option, Installation type: self-adhesive LED Operating temperature: approx. –20° to 50° C, Colour temperature: 6000 K, can be cut into 5 colour temperature: The LED strip is only permissible with a suitable back-up fuse on the vehicle electrons.	strips, m sections, 60 LEDs per metre.
	LED strip 1000  WxLxH: 10 x 1000 x 2.5 mm  LED strip 2000  WxLxH: 10 x 2000 x 2.5 mm  Voltage range: 12 V DC, Nominal strength: 14.4 W, Protection rating: IP 62, Cable length: 200 m Installation height: 2.5 mm, On/Off switch: additional option, Installation type: self-adhesive LED Operating temperature: approx. –20° to 50° C, Colour temperature: 6000 K, can be cut into 5 c.

Product description
LED fixing plate, L = 1050 mm
Prepare a smooth adhesive surface for the LED strips for installation on the headliner.
Art. No. 1000002349

### Pre-configured sets for LED strip 1000:

The LED strip sets include the respective number of LED strips, each 1 metre in length, a matching cable attachment kit for two-way switching, two changeover switches, and two yellow signal colour labels to find the changeover switch with ease.

Product description	Article no.
LED strip SET 1, 1 x 1000	1000014041
LED strip SET 2, 2 x 1000	1000013747
LED strip SET 3, 3 x 1000	1000013748
LED strip SET 4, 4 x 1000	1000014042
LED strip SET 5, 5 x 1000	1000014043
LED strip SET 6, 6 x 1000	1000014044



# **Energy supply in the vehicle** – Sortimo electrical expertise

# **Flood lamps**

To ensure that everything is properly lit, Sortimo also offers portable lamps in various versions alongside the work lamps. In the event of frequent working directly at the vehicle, we recommend mounting a stationary work lamp directly on the vehicle. It will provide optimum illumination of the surroundings so that work on the vehicle can continue regardless of the level of daylight. For flexible use, Sortimo offers the LED magnetic portable lamp that can be mounted anywhere on the vehicle and can be powered from the 12 V vehicle power supply socket via a spiral cable.

Product description	Article no.
Flood lamps LED 12/24 V 2000 Im with On/Off switch for workplace lighting WxDxH: 100 x 100 x 76 mm Weight: 0.91 kg  LED module with 6 diodes for fixed installation on the vehicle with omega bracket — can be rotated and swivelled. Voltage range: 12 — 24 V DC, Nominal strength: 25 W, Protection rating: IP 68, Light flux: 2000 Im, On/Off switch: no switch Installation type: fixed connection, Colour temperature: 5700—7000 K, Cable length: 0.5 m  Pre-configured sets for LED flood lamps for fixed installation: Consists of the respective number of flood lamps, On/Off switch with indicator light, matching cable attachment kit and installation material.	6000003241
1x flood lamp LED 12/24 V	1000014460
2x flood lamp LED 12/24 V	1000014461
LED magnetic portable lamp 12/24 V 1500 lm	6000002830



### LED magnetic portable lamp 12/24 V 1500 lm

**WxDxH:** 76 x 166 x 205 mm **Weight:** 2.23 kg

LED module with 4 diodes for universal fixing using a magnetic holder. Voltage range: 12 – 24 V DC, Nominal strength: 18 W, Protection rating: IP 68, IP 69 K, Light flux: 1500 lm, On/Off switch: hermetic, Connection: Cigarette lighter,

Colour temperature: 5700 – 7000 K, Cable length: 8 m spiral cable

# **Accessories for lamps**

	Product description	Article no.
3	Spiral extension cable 12 V WxDxH: 1,980 x 9 x 9 mm  Suitable for LED magnetic portable lamp (12 Volt, cable length 7 m).	801009974

# Cable attachment kit

Sortimo offers pre-assembled kits for the connection of LED light two-way switching, interior lighting and various sockets and warning lamps. The cable lengths are designed to fit the most popular current van models. The required fuses and all connectors are included in the scope of delivery and thus we can ensure quick and convenient installation


Product description	Article no.
Cable attachment kit for two-way switching  WxDxH: 190 x 120 x 65 mm  Weight: 0.58 kg  Suitable for LED light two-way switches. 8-metre vehicle line FLYY 2 x 0.75 mm², 10-metre vehicle line FLYY 1 x 1.5 mm², 1 fuse holder ATO floor fixing, 1 flat plug fuse 3 A ATO purple, 1 ring connector for pins M6 0.5 – 1.5 mm² red, 2 flat plug sleeves fully insulated 1.5 – 2.5 mm² 6.3 mm blue, 2 through connectors 0.5 – 1.0 mm² red, 4 flat plug sleeves fully insulated 0.5 – 1.0 mm² 4.8 mm red, 2 flat plug sleeves fully insulated 1.5 – 2.5 mm² 4.8 mm blue.	1000002079
Cable attachment kit for on/off switches  WxDxH: 140 x 120 x 50 mm  Weight: 0.39 kg  Suitable for LED interior lighting or individual lights in the van. 10-metre vehicle line FLYY 2 x 0.75 mm², 1 fuse holder ATO floor fixing, 1 flat plug fuse 2 A ATO grey, 1 ring connector for pins M6 0.5 – 1.5 mm² red, 2 flat plug sleeves fully insulated 1.5 – 2.5 mm² 6.3 mm blue, 3 through connectors 0.5 – 1.0 mm² red, 2 flat plug sleeves fully insulated 0.5 – 1.0 mm² 4.8 mm red.	1000002080
Cable attachment kit – universal  WxDxH: 125 x 120 x 55 mm  Weight: 0.35 kg  Suitable for 12 V sockets, beacons and lamps.  8-metre vehicle line FLYY 1 x 2.5 mm² black, 1-metre vehicle line FLY 1 x 2.5 mm² brown,  1 fuse holder ATO wall mounting, 1 flat plug fuse 10 A ATO red, 2 ring connectors for pins M6 - 1.5 – 2.5 mm² blue, 3 flat plug sleeves fully insulated  1.5 – 2.5 mm² 6.3 mm blue. 1 flat connection plug G+H GSK 1 pin (also suitable for	1000002946

original fuse box in MB vehicles).

# **Energy supply in the vehicle** – Sortimo electrical expertise

# **Switches**

Sortimo has a series of different switches in its range to suit all applications. With the variants with integrated check lamp you can see at a glance whether the power supply is switched on or off, which is particularly useful when working with warning lamps. With the two-way and push-button switches, pressing the button causes the power supply to be switched on or off, depending on the previous position of the switch. A switch can therefore be positioned on the tailgate as well as on the sliding doors and the light can be conveniently controlled from multiple positions.



	Product description	Article no.
	<b>12 V On/Off switch with orange indicator light</b> Suitable for body switch for beacons. Voltage range: 12 V DC, Max. switching power: 8 A, Installation dimension: Ø installation 12 mm, Connection: three flat plug connections 6.3 mm.	801014906
1	On/Off switch with indicator lamp, round (orange) Suitable for body switches for beacons. Voltage range: 12 V DC, Max. switching power: 20 A, Installation dimension: Ø installation 21 mm, Connection: three flat plug connections 6.3 mm.	6000002918
0	<b>Two-way switch round (on/on)</b> Suitable for light and two-way switching. Voltage range: 12 V DC, Max. switching power: 8 A, Installation dimension: Ø installation 21 mm, Connection: three flat plug connections 4.8 mm.	600000710
	Push-button switch round (off/on) Suitable for controlling the LED mounted light (Art. No. 6000000547). Voltage range: 12 VDC Max. switching power: 8 A, Installation dimension: Ø installation 21 mm, Connection: two flat plug connections 4.8 mm.	600000711
0	Switch label round ø 20 Suitable for two-way switch and round push-button switch. ø outer: 40 mm, ø inner: 20 mm.	6000001305

# **Body and interior plug sockets**

Sortimo offers various different body and interior plug sockets for diverse applications. It enables smaller electrical appliances to be charged, gauges to be operated, as well as a connection to an external power supply from the vehicle.

# Product description Article no.



The body plug sockets are available in two sizes and are designed specially for internal use.

The attachable plugs are equipped with 2 screw terminals and so can be individually fitted in the vehicle and loaded with 16 amps.

801009981

80713643

80713667

# 12 V standard socket, small

**WxDxH:** 60 x 35 x 25 mm **Weight:** 0.02 kg

Suitable for the charging of testing and measuring equipment with a small plug in accordance with DIN ISO 4165. Voltage range: 12 V DC, Max. load: 16 A, Diameter: 12 mm.

# 12 V standard socket, large 801005397



**WxDxH:** 77 x 34 x 53 mm **Weight:** 0.04 kg

**WxDxH:** 145 x 130 x 98 mm

Suitable for charging electrical equipment in the vehicle via the cigarette lighter. Voltage range: 12 V DC, Max. load: 16 A, Diameter: 21 mm, the input socket is protected

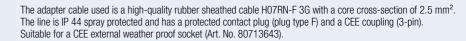
from dust and spray by a rubber closure.

# CEE external weather proof socket



Weight: 0.31 kg
Suitable for all CEE external weather proof sockets. Voltage range: 230 V AC, max. load:
16 A for 6 h, Protection rating: IP 44, Connection: 3-pin or 2-pin + PE, Installation depth:
82 mm, Protective flap with magnetic bracket, therefore no mechanical strain on

the electrical socket. Pull protection for CEE coupling.





Power adapter cable 230 V CEE/earthed 1.5 m

WxDxH: 190 x 190 x 95 mm

Weight: 0.56 kg
The cable length is 1.5 m.

# **Energy supply in the vehicle** – Sortimo electrical expertise

### **Beacons**

The Sortimo beacons raise awareness in the danger area and thus increase safety when used during the day and at night. The yellow flashing light is used specially to warn about hazards (see § 38 StVO). Sortimo offers various different options for construction – fixed in the vehicle, installation on a plug base or telescopic masts and, for flexible use, fixing by magnetic holder.



# Product description Article no.

### LED beacon yellow 10-30 V fixed installation

**WxDxH:** 155 x 155 x 185 mm **Weight:** 0.8 kg

Operating voltage: 10-30 V DC, Attachment: fixed installation on the vehicle roof (B1 type in accordance with DIN 14620), Protection rating: IP 67, Operating temperature: -40 to +70°C Height: 141 mm, Diameter: 154 mm, Number of double flashes: 120 per minute.

Complies with the stipulations of ECE R65 E04 006598 and ECE R10-04.

### Pre-configured sets for fixed installation:

4x LED beacons, yellow, fixed installation

Consisting of the respective number of LED beacons, yellow, 10-30 V for fixed installation, On/ Off switch with indicator light, prescribed warning marking set in accordance with DIN 30710 for vehicles with special rights, matching cable attachment kit and installation material.

# 1x LED beacon, yellow, fixed installation10000144622x LED beacons, yellow, fixed installation10000144633x LED beacons, yellow, fixed installation1000014464

# LED beacon yellow ,10-30 V plug base

6000002370

1000014465

6000002369

**WxDxH:** 155 x 155 x 235 mm **Weight:** 0.84 kg

Operating voltage: 10-30 V DC, Attachment: plug base type A Ø 24 mm in accordance with DIN 72591, Protection rating: IP 67, Operating temperature: -40 to +70°C, Height: 198 mm, Diameter: 149 mm, Number of double flashes: 120 per minute. Complies with the stipulations of ECE R65 E04 006598 and ECE R10-04.

# $\label{lem:configured} \textbf{Pre-configured sets for the Sortimo TopSystem roof rack system:}$

Consisting of the respective number of LED beacons, yellow, 10-30 V, plug base, On/Off switch with indicator light, prescribed warning marking set in accordance with DIN 30710 for vehicles with special rights, matching cable attachment kit and installation material for connection to Sortimo TopSystem cross members.

 1x LED beacon, yellow, for Sortimo TopSystem cross members
 1000014466

 2x LED beacon, yellow, for Sortimo TopSystem cross members
 1000014467

# LED beacon yellow 10-30 V magnetic base

6000002371

6000002372

**WxDxH:** 186 x 186 x 165 mm

Weight: 1.39 kg

Operating voltage: 10-30 V DC, Attachment: magnetic base, Protection rating: IP 67 Operating temperature:  $-40 \text{ to } +70^{\circ}\text{C}$ , Height: 152 mm, Diameter: 183 mm, Cable: spiral cable with plug, Max. travel speed: 110 km/h, Number of double flashes: 120 per minute, Connection: on-board socket / cigarette lighter

Complies with the stipulations of ECE R65 E04 006598 and ECE R10-04.

# 0

# Base for LED beacon

WxDxH: 170 x 170 x 16 mm

Levelling wedge (2-14 mm) for levelling the roof inclination for fixed installation. (130 mm circular hole) Suitable for all LED beacons yellow 10-30 V fixed installation.

# mySortimo.com – Visit us online

Take advantage of the benefits of the mySortimo account at mySortimo.com. Your Account gives you 24-hour access to our entire product range. We offer a wide range of services, information and offers for all your commercial vehicle needs. Buy what you need quickly and simply online.

We'd be glad to advise you in person. Contact us free of charge in Germany:

Tel.: +49 800 7678466 | E-mail: info@sortimo.de | Fax: +49 800 7678499 | **>> my Sortimo.com/contact** 





Made in Germany | Realistic crash tests and proven safety | Best quality and high-grade materials from the market leader | Best service through expansive sales network and Customer Service Center | Attractive financing models I Vehicle management in the mySortimo account with an overview of all orders and inventory lists I Communication with van racking system experts and industry colleagues via the mySortimo community | Industry-specific, diverse range of accessories in the vehicle and for transport to the work site | Convenient and quick reordering of accessories and services via mySortimo.com

